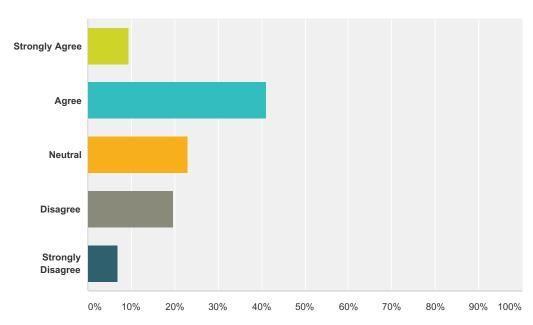
Q1 The island of Hawai'i is a safe place to live.

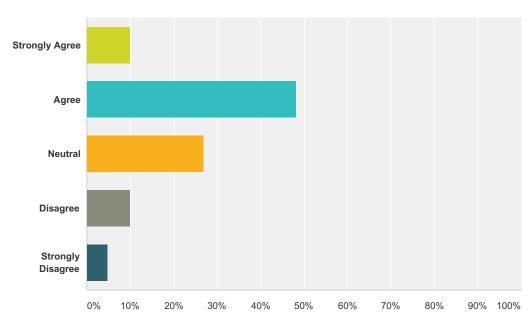
Answered: 579 Skipped: 4



Answer Choices	Responses
Strongly Agree	9.33%
Agree	41.11% 238
Neutral	22.97%
Disagree	19.69%
Strongly Disagree	6.91%
Total	579

Q2 The island of Hawai'i is a safe place to work.

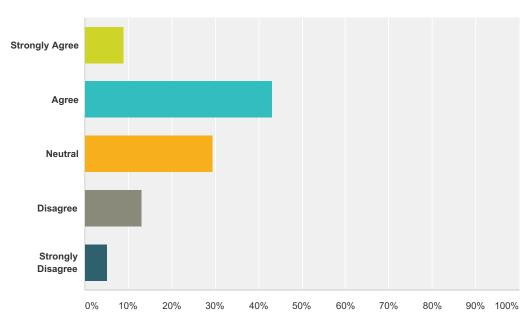
Answered: 577 Skipped: 6



Answer Choices	Responses	
Strongly Agree	10.05%	58
Agree	48.18%	278
Neutral	26.86%	155
Disagree	10.05%	58
Strongly Disagree	4.85%	28
Total		577

Q3 The island of Hawai'i is a safe place to visit.

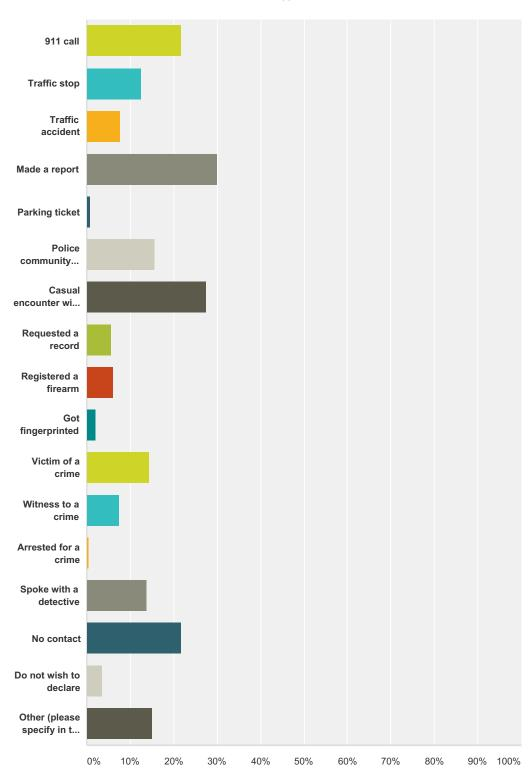
Answered: 577 Skipped: 6



Answer Choices	Responses	
Strongly Agree	9.01%	52
Agree	43.15%	249
Neutral	29.46%	170
Disagree	13.17%	76
Strongly Disagree	5.20%	30
Total		577

Q4 Under what circumstances, if any, did you have contact with the Hawai'i Police Department during the past year? (Please scroll down and check all that apply).



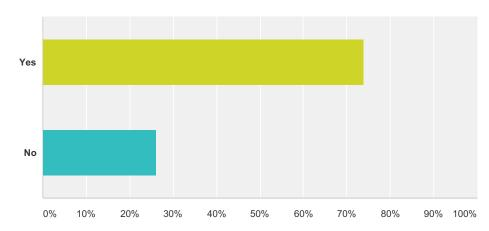


Community Satisfaction Survey 2016

swer Choices	Responses	
911 call	21.74%	1
Traffic stop	12.52%	
Traffic accident	7.83%	
Made a report	30.09%	1
Parking ticket	0.87%	
Police community program	15.65%	
Casual encounter with an officer	27.48%	
Requested a record	5.74%	
Registered a firearm	6.09%	
Got fingerprinted	2.09%	
Victim of a crime	14.43%	
Witness to a crime	7.48%	
Arrested for a crime	0.35%	
Spoke with a detective	13.74%	
No contact	21.74%	
Do not wish to declare	3.48%	
Other (please specify in the box below)	15.13%	

Q5 During the past year, did you have contact with a POLICE OFFICER from the Hawai'i Police Department?

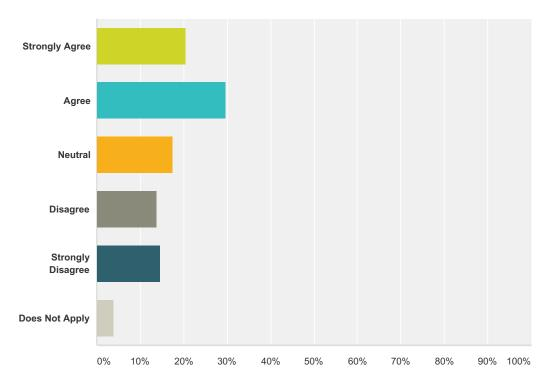
Answered: 575 Skipped: 8



Answer Choices	Responses	
Yes	73.91%	425
No	26.09%	150
Total		575

Q6 1. The officer(s) I had contact with expressed interest in helping me.

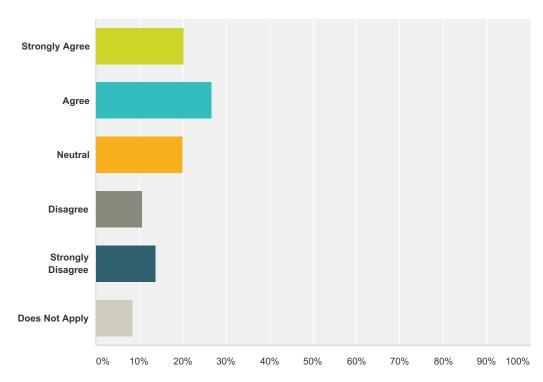
Answered: 424 Skipped: 159



Answer Choices	Responses
Strongly Agree	20.52% 87
Agree	29.72% 126
Neutral	17.45% 74
Disagree	13.68% 58
Strongly Disagree	14.62% 62
Does Not Apply	4.01% 17
Total	424

Q7 2. The officer(s) I had contact with showed concern for my safety.

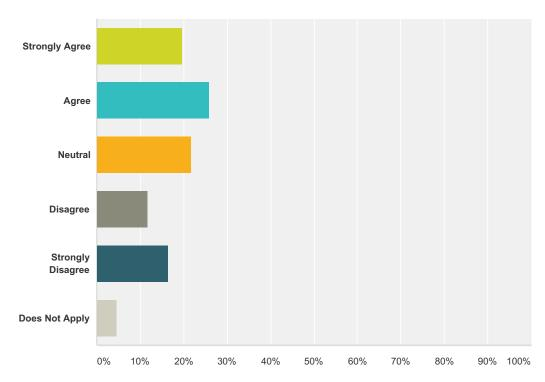
Answered: 420 Skipped: 163



Answer Choices	Responses
Strongly Agree	20.24% 85
Agree	26.67% 112
Neutral	20.00% 84
Disagree	10.71% 45
Strongly Disagree	13.81% 58
Does Not Apply	8.57% 36
Total	420

Q8 3. The officer(s) I had contact with showed compassion.

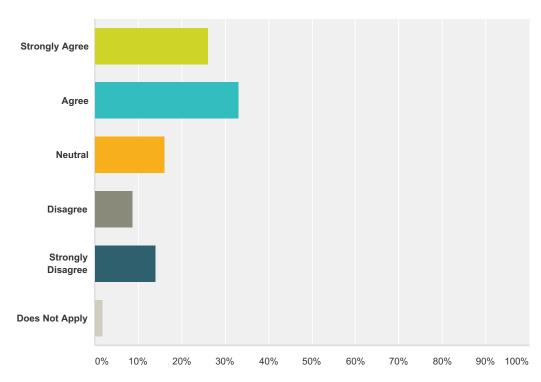
Answered: 418 Skipped: 165



Answer Choices	Responses
Strongly Agree	19.62% 82
Agree	25.84% 108
Neutral	21.77% 91
Disagree	11.72% 49
Strongly Disagree	16.51% 69
Does Not Apply	4.55% 19
Total	418

Q9 4. The officer(s) I had contact with demonstrated professionalism.

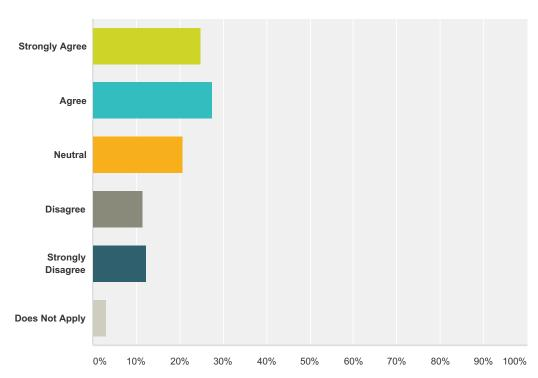
Answered: 419 Skipped: 164



Answer Choices	Responses
Strongly Agree	26.01% 109
Agree	33.17% 139
Neutral	15.99% 67
Disagree	8.83% 37
Strongly Disagree	14.08% 59
Does Not Apply	1.91% 8
Total	419

Q10 5. The officer(s) I had contact with demonstrated integrity.

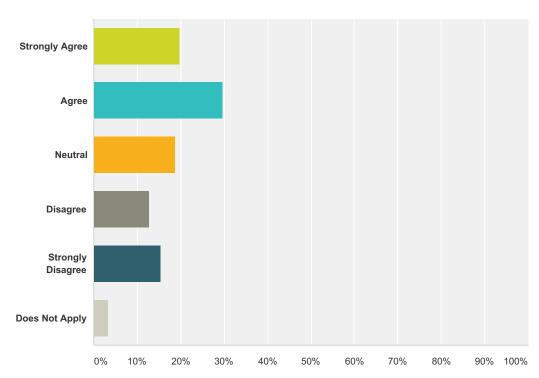
Answered: 415 Skipped: 168



Answer Choices	Responses
Strongly Agree	24.82 % 103
Agree	27.47% 114
Neutral	20.72%
Disagree	11.57% 48
Strongly Disagree	12.29%
Does Not Apply	3.13%
Total	418

Q11 6. The officer(s) I had contact with paid attention to details.

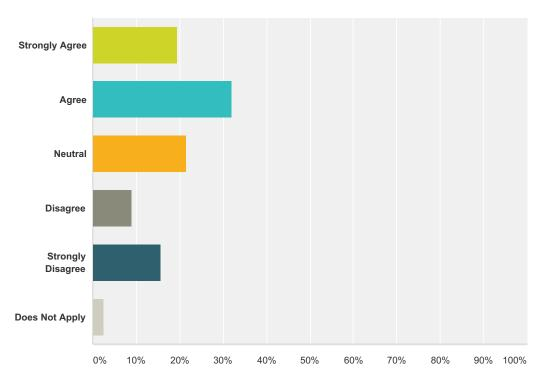
Answered: 414 Skipped: 169



Answer Choices	Responses
Strongly Agree	19.81% 82
Agree	29.71% 123
Neutral	18.84% 78
Disagree	12.80% 53
Strongly Disagree	15.46% 64
Does Not Apply	3.38 % 14
Total	414

Q12 7. The officer(s) I had contact with made me feel comfortable.

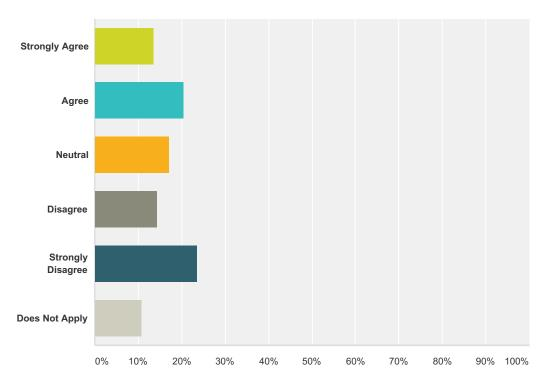
Answered: 410 Skipped: 173



Answer Choices	Responses	
Strongly Agree	19.51%	80
Agree	31.95%	131
Neutral	21.46%	88
Disagree	9.02%	37
Strongly Disagree	15.61%	64
Does Not Apply	2.44%	10
Total		410

Q13 8. The officer(s) I had contact with helped resolve my situation.

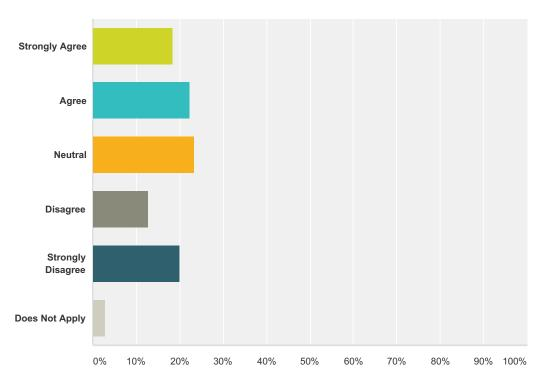
Answered: 407 Skipped: 176



Answer Choices	Responses
Strongly Agree	13.51% 55
Agree	20.39% 83
Neutral	17.20% 70
Disagree	14.50% 59
Strongly Disagree	23.59% 96
Does Not Apply	10.81% 44
Total	407

Q14 9. The officer(s) I had contact with did an excellent job.

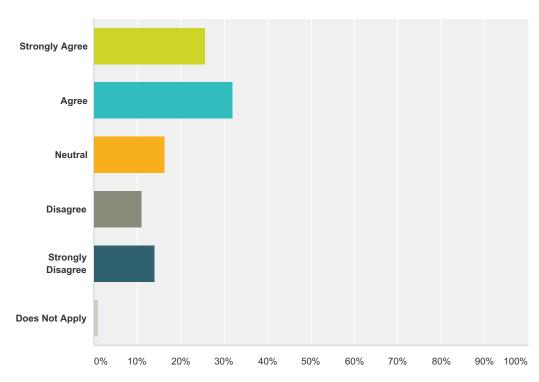
Answered: 406 Skipped: 177



Answer Choices	Responses	
Strongly Agree	18.47%	75
Agree	22.41%	91
Neutral	23.40%	95
Disagree	12.81%	52
Strongly Disagree	19.95%	81
Does Not Apply	2.96%	12
Total		406

Q15 10. The officer(s) I had contact with treated me with aloha and respect.

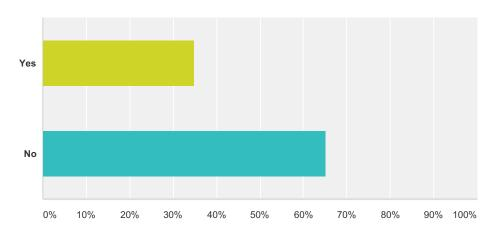
Answered: 406 Skipped: 177



Answer Choices	Responses
Strongly Agree	25.62% 104
Agree	32.02% 130
Neutral	16.26% 66
Disagree	11.08% 45
Strongly Disagree	14.04% 57
Does Not Apply	0.99% 4
Total	406

Q16 Over the past year, did you have contact with a CIVILIAN EMPLOYEE of the Hawai'i Police Department?

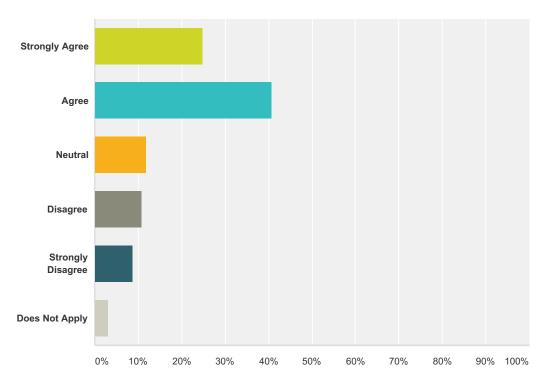
Answered: 553 Skipped: 30



Answer Choices	Responses	
Yes	34.90%	193
No	65.10%	360
Total		553

Q17 1. The civilian(s) I had contact with expressed interest in helping me.

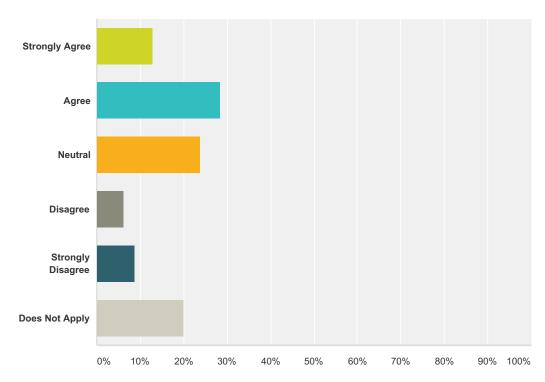
Answered: 194 Skipped: 389



answer Choices	Responses	
Strongly Agree	24.74%	48
Agree	40.72%	79
Neutral	11.86%	23
Disagree	10.82%	21
Strongly Disagree	8.76%	17
Does Not Apply	3.09%	6
otal		194

Q18 2. The civilian(s) I had contact with showed concern for my safety.

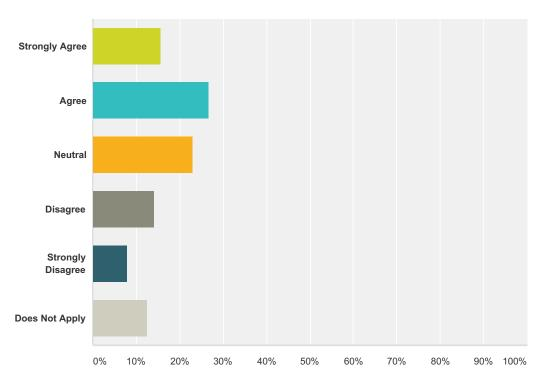
Answered: 194 Skipped: 389



Answer Choices	Responses
Strongly Agree	12.89% 25
Agree	28.35 % 55
Neutral	23.71% 46
Disagree	6.19% 12
Strongly Disagree	8.76% 17
Does Not Apply	20.10% 39
Total	194

Q19 3. The civilian(s) I had contact with showed compassion.

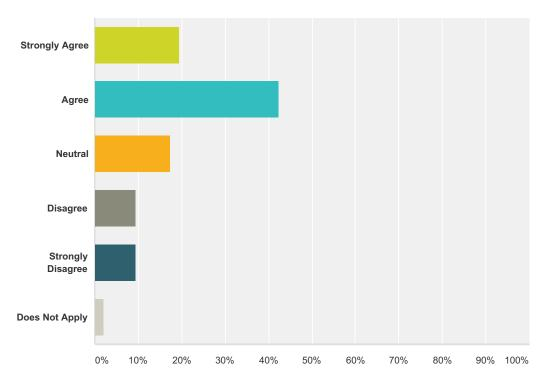
Answered: 191 Skipped: 392



Answer Choices	Responses	
Strongly Agree	15.71%	30
Agree	26.70%	51
Neutral	23.04%	44
Disagree	14.14%	27
Strongly Disagree	7.85%	15
Does Not Apply	12.57%	24
Total		191

Q20 4. The civilian(s) I had contact with demonstrated professionalism.

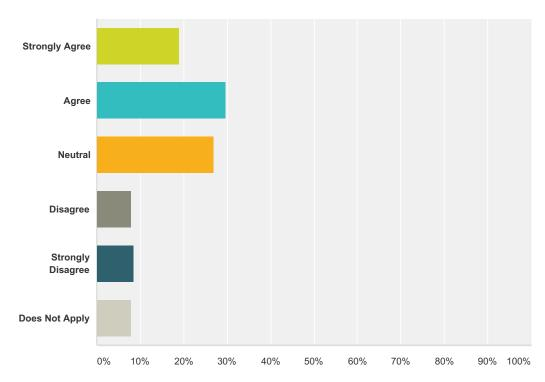
Answered: 191 Skipped: 392



Answer Choices	Responses
Strongly Agree	19.37% 37
Agree	42.41% 81
Neutral	17.28% 33
Disagree	9.42%
Strongly Disagree	9.42%
Does Not Apply	2.09% 4
Total	191

Q21 5. The civilian(s) I had contact with demonstrated integrity.

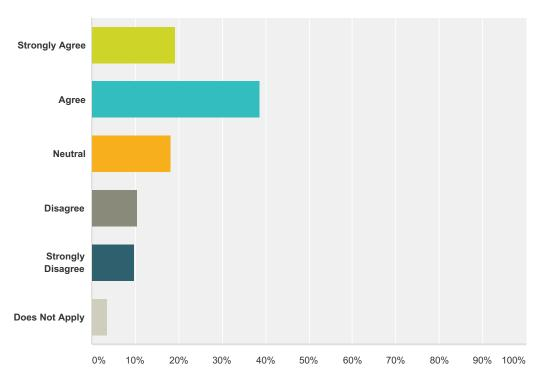
Answered: 189 Skipped: 394



Answer Choices	Responses
Strongly Agree	19.05% 36
Agree	29.63% 56
Neutral	26.98% 51
Disagree	7.94% 15
Strongly Disagree	8.47% 16
Does Not Apply	7.94% 15
Total	189

Q22 6. The civilian(s) I had contact with paid attention to details.

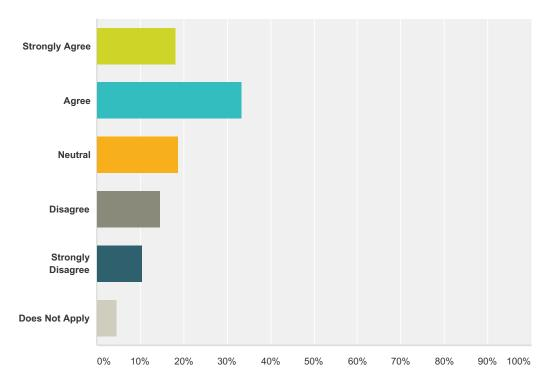
Answered: 192 Skipped: 391



Answer Choices	Responses	
Strongly Agree	19.27%	37
Agree	38.54%	74
Neutral	18.23%	35
Disagree	10.42%	20
Strongly Disagree	9.90%	19
Does Not Apply	3.65%	7
Total Cotal		192

Q23 7. The civilian(s) I had contact with made me feel comfortable.

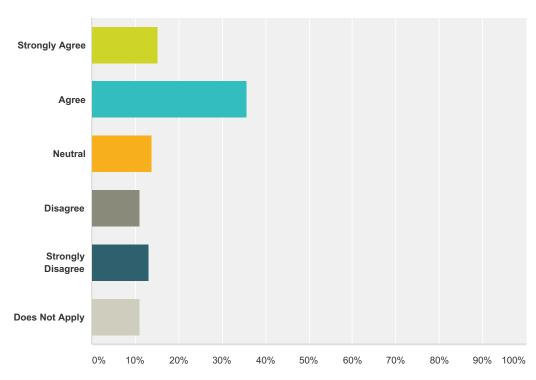
Answered: 192 Skipped: 391



Answer Choices	Responses
Strongly Agree	18.23 % 35
Agree	33.33% 64
Neutral	18.75% 36
Disagree	14.58% 28
Strongly Disagree	10.42% 20
Does Not Apply	4.69% 9
Total	192

Q24 8. The civilian(s) I had contact with helped resolve my situation.

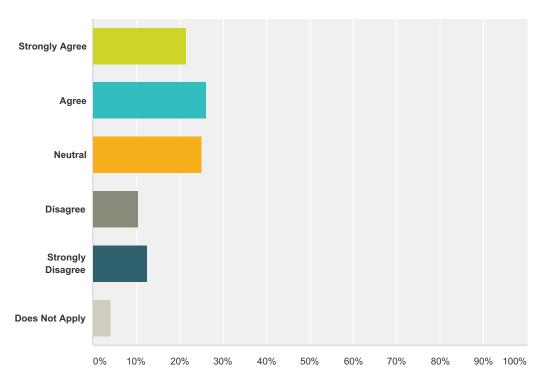
Answered: 190 Skipped: 393



Answer Choices	Responses	
Strongly Agree	15.26%	29
Agree	35.79%	68
Neutral	13.68%	26
Disagree	11.05%	21
Strongly Disagree	13.16%	25
Does Not Apply	11.05%	21
Total		190

Q25 9. The civilian(s) I had contact with did an excellent job.

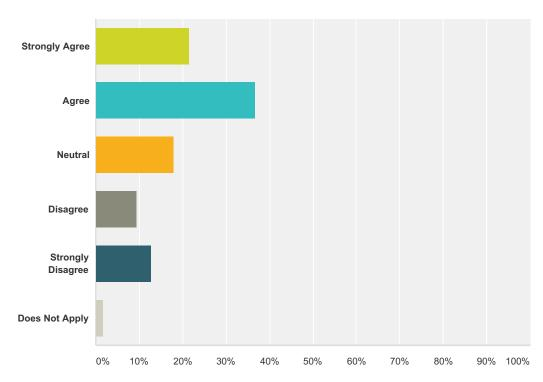
Answered: 191 Skipped: 392



Answer Choices	Responses
Strongly Agree	21.47% 41
Agree	26.18% 50
Neutral	25.13% 48
Disagree	10.47% 20
Strongly Disagree	12.57% 24
Does Not Apply	4.19% 8
Total	191

Q26 10. The civilian(s) I had contact with treated me with aloha and respect.

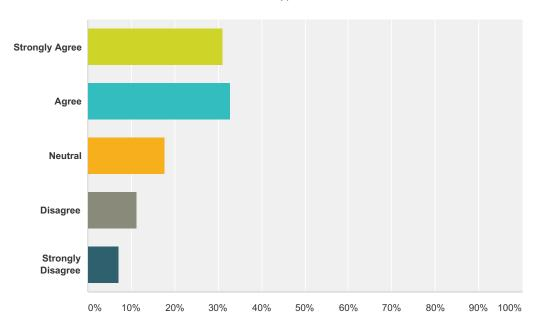
Answered: 190 Skipped: 393



Answer Choices	Responses
Strongly Agree	21.58% 41
Agree	36.84% 70
Neutral	17.89% 34
Disagree	9.47% 18
Strongly Disagree	12.63% 24
Does Not Apply	1.58% 3
Total	190

Q27 1. If I need assistance, I am comfortable calling the Hawai'i Police Department

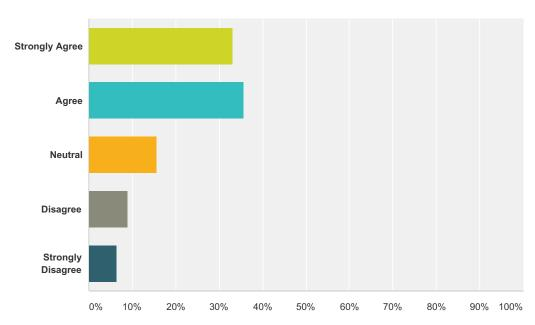
Answered: 547 Skipped: 36



Answer Choices	Responses	
Strongly Agree	31.08%	170
Agree	32.72%	179
Neutral	17.73%	97
Disagree	11.33%	62
Strongly Disagree	7.13%	39
Total		547

Q28 2. I am comfortable contacting the Hawai'i Police Department to report a crime.

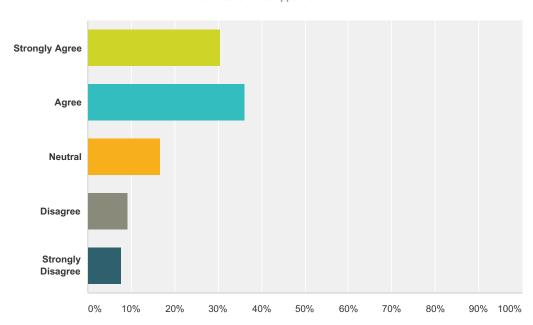
Answered: 548 Skipped: 35



Answer Choices	Responses	
Strongly Agree	33.21%	182
Agree	35.77%	196
Neutral	15.69%	86
Disagree	8.94%	49
Strongly Disagree	6.39%	35
Total		548

Q29 3. I am comfortable contacting the Hawai'i Police Department to share information about a crime.

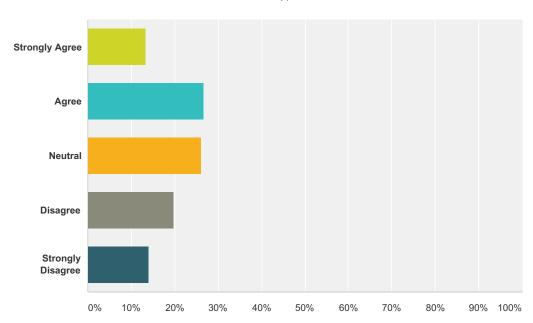
Answered: 546 Skipped: 37



Answer Choices	Responses	
Strongly Agree	30.40%	166
Agree	36.08%	197
Neutral	16.67%	91
Disagree	9.16%	50
Strongly Disagree	7.69%	42
Total		546

Q30 4. I am confident in the ability of the Hawai'i Police Department to serve my needs.

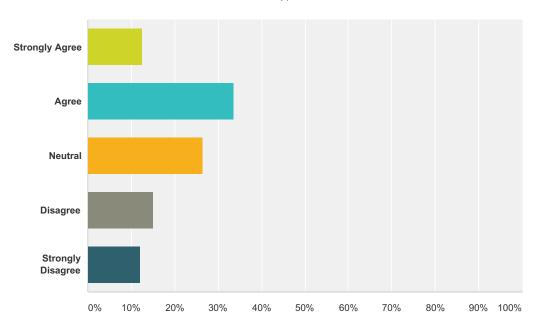
Answered: 546 Skipped: 37



Answer Choices	Responses	
Strongly Agree	13.37%	73
Agree	26.74%	146
Neutral	26.19%	143
Disagree	19.78%	108
Strongly Disagree	13.92%	76
Total		546

Q31 5. I believe the Hawai'i Police Department does a good job in keeping the island of Hawai'i safe.

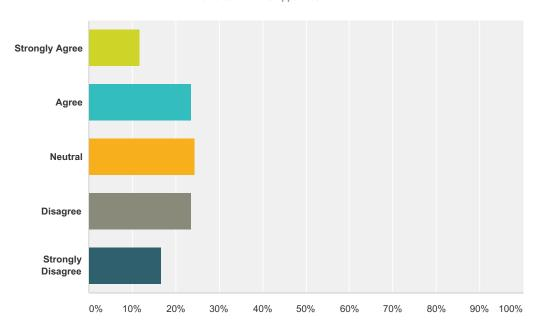
Answered: 543 Skipped: 40



Answer Choices	F	Responses	
Strongly Agree	1	12.52%	68
Agree	3	33.70%	183
Neutral	2	26.52%	144
Disagree	1	15.10%	82
Strongly Disagree	1	12.15%	66
Total			543

Q32 6. I am satisfied in the way the Hawai'i Police Department responds to crime in my community.

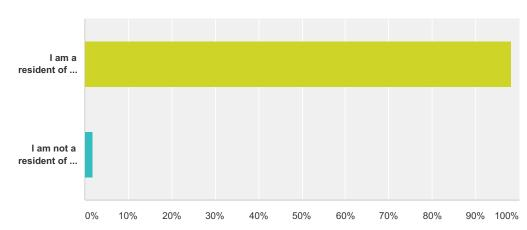
Answered: 544 Skipped: 39



Answer Choices	Responses	
Strongly Agree	11.76%	64
Agree	23.53%	128
Neutral	24.45%	133
Disagree	23.53%	128
Strongly Disagree	16.73%	91
Total		544

Q33 Please provide information about your residency status by checking the appropriate box below.

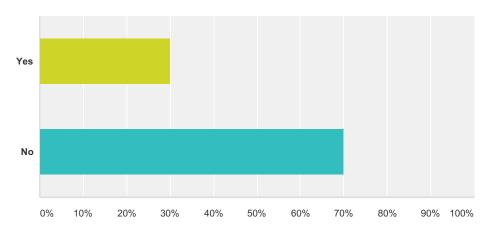
Answered: 545 Skipped: 38



Answer Choices	Responses	
I am a resident of the island of Hawai'i.	98.17%	535
I am not a resident of the island of Hawai'i.	1.83%	10
Total		545

Q34 Have you been a resident of the island of Hawai'i all your life?

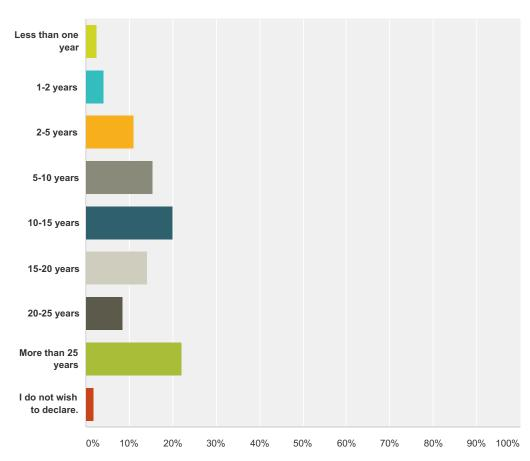
Answered: 533 Skipped: 50



Answer Choices	Responses	
Yes	30.02%	160
No	69.98%	373
Total		533

Q35 How long have you been a resident of the island of Hawai'i?

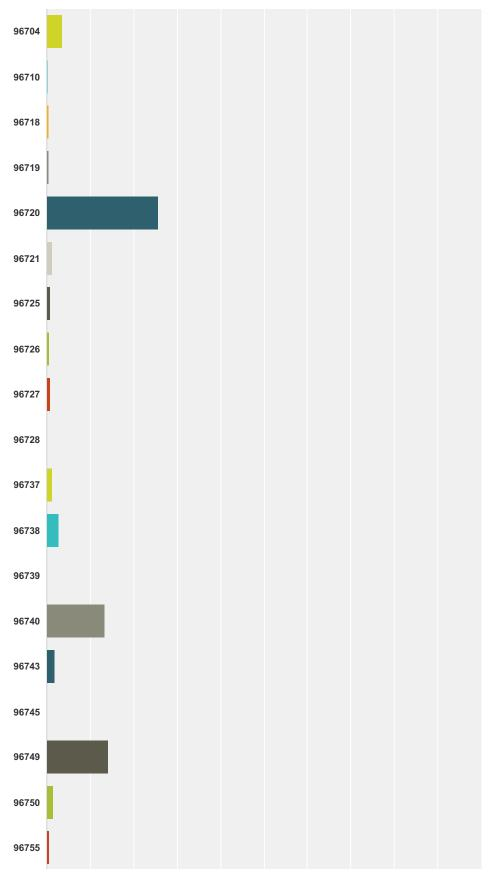
Answered: 374 Skipped: 209



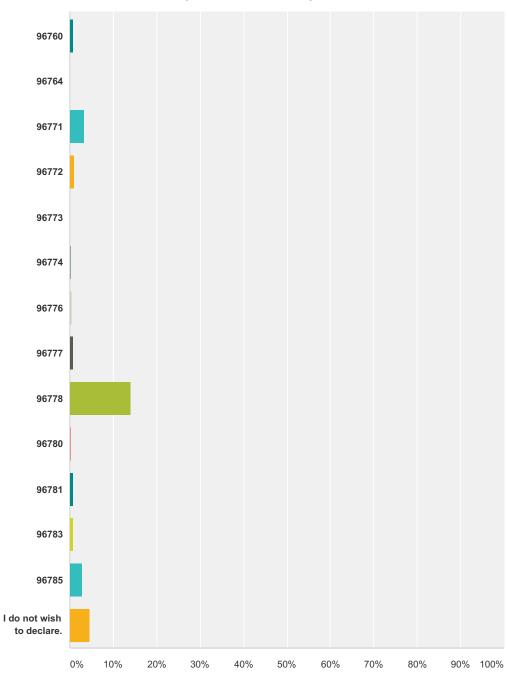
Answer Choices	Responses	
Less than one year	2.41%	9
1-2 years	4.28%	16
2-5 years	10.96%	41
5-10 years	15.51%	58
10-15 years	20.05%	75
15-20 years	14.17%	53
20-25 years	8.56%	32
More than 25 years	22.19%	83
I do not wish to declare.	1.87%	7
Total		374

Q36 What is your zip code?

Answered: 533 Skipped: 50



Community Satisfaction Survey 2016



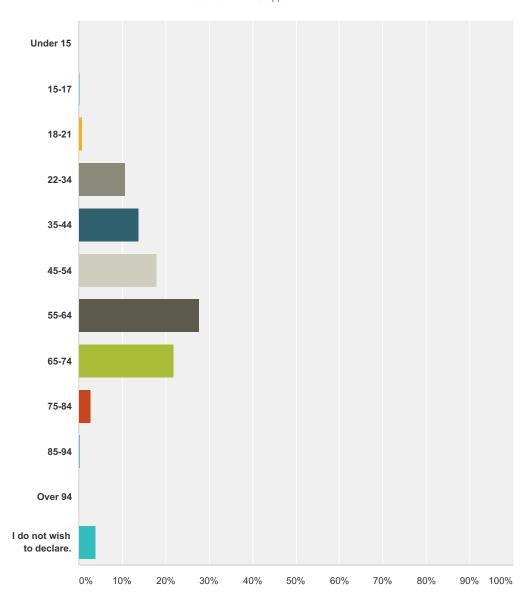
Answer Choices	Responses	
	3.56%	19
96704		
96710	0.19%	1
96718	0.38%	2
96719	0.38%	2
96720	25.70%	137
96721	1.31%	7
96725	0.75%	4

Community Satisfaction Survey 2016

00700	0.56%	3
96726		
96727	0.75%	4
96728	0.00%	0
96737	1.31%	7
96738	2.81%	15
96739	0.00%	0
96740	13.32%	71
96743	1.88%	10
96745	0.00%	0
96749	14.26%	76
96750	1.50%	8
96755	0.56%	3
96760	0.94%	5
96764	0.00%	0
96771	3.38%	18
96772	1.13%	6
96773	0.00%	0
96774	0.19%	1
96776	0.38%	2
96777	0.94%	5
96778	14.07%	75
96780	0.19%	1
96781	0.94%	5
96783	0.94%	5
96785	3.00%	16
I do not wish to declare.	4.69%	25
Total		533

Q37 What is your age?

Answered: 541 Skipped: 42



Answer Choices	Responses
Under 15	0.00%
15-17	0.18% 1
18-21	0.74% 4
22-34	10.72% 58
35-44	13.86% 75
45-54	17.93% 97
55-64	27.73% 150
65-74	22.00% 119

Community Satisfaction Survey 2016

75-84	2.77%	15
85-94	0.18%	1
Over 94	0.00%	0
I do not wish to declare.	3.88%	21
Total		541

Community Satisfaction Survey 2016

Q38 What can the Hawai'i Police Department do to serve you better?

Answered: 425 Skipped: 158